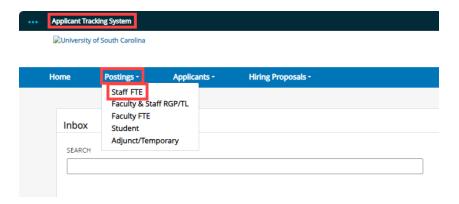


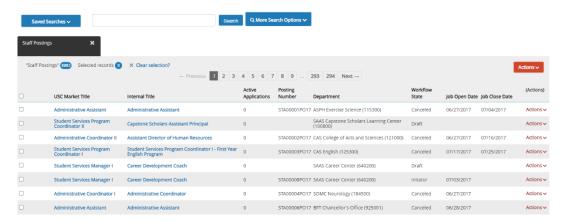
Creating a Hiring Proposal & Onboarding Events Staff FTE

The following user types can create a Hiring Proposal:

- Initiator
- Department HR Contact
- College/Division HR Contact
- Make sure you are in the Applicant Tracking Module and log in as the appropriate user type to create the posting. Select the Postings drop-down menu and select Staff FTE.



 Search for the posting in which you would like to create a Hiring Proposal for and click either the USC Market Title or Internal Title of the position to enter the posting.

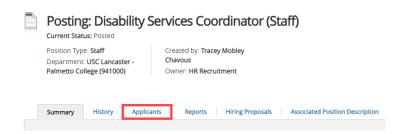


Page | 1 Revised November 2023



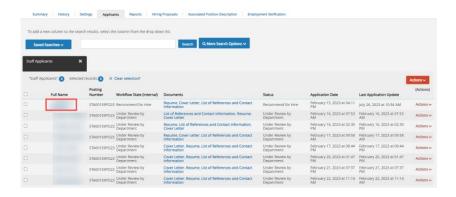
Creating a Hiring Proposal & Onboarding Events Staff FTE

Click on the Applicants tab within the posting.



4) Click on the blue hyperlink of your final applicant's last name to open the application or on the action button to view the application.

Note: The applicant must be in the status of Recommend for Hire to proceed through this process. See the <u>Applicant Reviewer job aid</u> for additional information on moving applicants through the workflow.



5) Review the application closely with special attention to the **General Information** Section as follows:

Review Prospective Non-U.S. Citizen section



 If an applicant answered No to US Citizen be sure to consult with HR-OIS for guidance. DO NOT assign onboarding for candidates who answer 'no' to being a US Citizen, regardless of response to sponsorship question or visa status.

Page | 2 Revised November 2023



Creating a Hiring Proposal & Onboarding Events Staff FTE

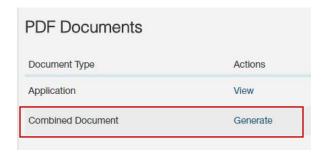
- Check if the applicant is a current employee. This will determine the Action Type that is selected on the Hiring Proposal.
- If yes, the Action Type may be transfer, reassignment, promotion or demotion.

Are you presently employed by the University of South Carolina in	
a non-student employment	Yes
category?	

• If no, and the employment history does not reflect past USC employment, the Action Type is New Hire. If no, and the employment history reflects past USC employment, the Action Type is Rehire.



 When reviewing the application, you may find it helpful to generate a Combined Document. The functionality produces a PDF document of the application and documents attached to the application, such as cover letter, resume and recommendation letter.



Page | 3 Revised November 2023

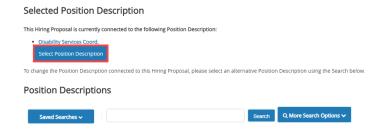
PeopleAdmin Quick Reference Guide

Creating a Hiring Proposal & Onboarding Events Staff FTE

6) Click the Start PD Hiring Proposal link on the right at the top of the page.



- 7) Your position will be listed under the Selected Position Description section.
 - The selection will default to the Position Description (PD) from which this posting was created.
 - An applicant CAN be hired into another approved PD (with a different position number), if you are hiring multiple candidates from that posting.
- 8) Once the appropriate PD is selected, scroll to the bottom, and click the Select Position Description button.



9) <u>Candidate Information</u>: You will be directed to the Hiring Proposal Screen. Information from the applicant, job posting, and PD will transfer over automatically to the Hiring Proposal. Required information will be marked with an asterisk and the field will be in RED.



Page | 4 Revised November 2023



Creating a Hiring Proposal & Onboarding Events Staff FTE

Scroll down and complete the USC ID field in the Candidate Information Screen.
The USC ID can be found in HCM or by reaching out to your assigned Service
Team. If no USC ID, enter N/A. Click Next and move to the Position to be Filled
Screen.



10) <u>Position to be Filled:</u> On the Position to be Filled screen, select the Work/Tax Location Code from the drop-down menu. This is important as it will be the employee's tax location in HCM so be sure to enter the state where the work is being performed.



11) Click the Add People Soft Funding Entry to add funding information.

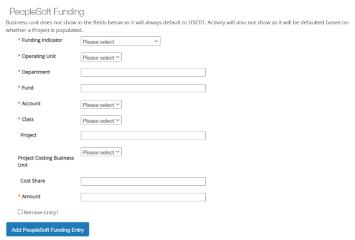


Page | 5 Revised November 2023



Creating a Hiring Proposal & Onboarding Events Staff FTE

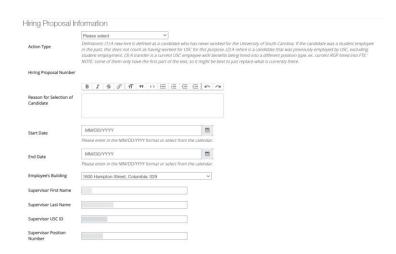
12)Complete all fields that are marked with an asterisk. When done, click the Add PeopleSoft Funding Entry and then click Save & Continue to proceed.



- If more than one fund # associated with the salary of this hire, select Add PeopleSoft Funding Entry.
- 13) <u>Job Offer Information</u>: In the Job Offer Information Screen, complete all fields shown that are marked with an asterisk.

Notes:

- The benefits will default on the posting and will copy over to the Job Offer Information screen.
- If reporting to a positioned employee (FTE, RGP, or TL) you must list the supervisor position number even though the field is not marked with an asterisk.



Page | 6 Revised November 2023



Creating a Hiring Proposal & Onboarding Events Staff FTE

Action Type Definitions: Please make sure the correct Action Type is selected.

Hiring Proposal Ir	nformation		
★ Action Type	employee in the past, this does r	rined as a candidate who has never worked for the University of South Carolina. If the candidate wa not count as having worked for USC for this purpose. (2) A rehire is a candidate that was previously (3) A transfer is a current USC employee with benefits being hired into a different position type, ex.	employed by US

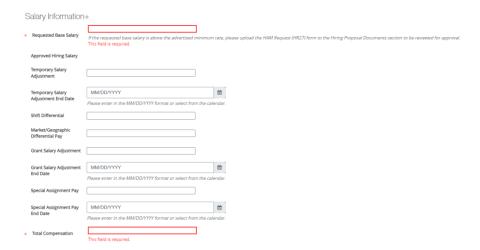
- New Hire: a candidate who has never worked for USC. If the candidate
 was a student employee in the past, this does not count as having worked
 at USC for this purpose.
- Rehire (Less than 1 year): a candidate who previously worked at USC, but has had a break in service of less than 1 year. This includes the typical rehire of Adjunct Faculty or Temporary Staff. If the candidate was a student employee in the past, this does not count as having worked at USC for this purpose.
- Rehire (Greater than or Equal to 1 year): a candidate who previously
 worked at USC, but has had a break in service in excess of or equal to 1
 year. If the candidate was a student employee in the past, this does not
 count as having worked at USC for this purpose.
- **Demotion:** the assignment of an employee from one position to a different position having a lower band or, for employees in unclassified positions, assignment of a lower rate of pay to the employee except when the employee's job duties also are decreased for nonpunitive reasons.
- **Promotion**: the assignment of an employee from one position to a different position having a higher band or, for unclassified positions, having a higher rate of pay.
- **Reassignment:** the movement of an employee from one position to another position having the same band, or the movement of a position that does not require reclassification.
- Transfer Position Type Change: Use this for an existing USC employee changing position types. Example - A current RGP employee moving to an FTE position should be coded as a transfer.

Page | 7 Revised November 2023

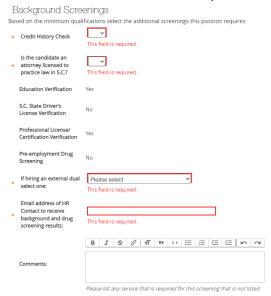


Creating a Hiring Proposal & Onboarding Events Staff FTE

14)Enter the Requested Base Salary. All staff hiring salaries must be approved by HR Service Team before an offer can be extended – this includes hiring at the minimum advertised rate. Ensure the funding amount(s) and the base salary (or total compensation, if a supplement is included) are equal.



15)The next section is for Background and Drug Screenings. These questions are required to determine what type of screenings will be conducted for each hire. Education, S.C. Driver's License, Professional License Verification, and Preemployment Drug Screening will be selected based on the Position Type and the minimum qualifications. Click Save & Continue to proceed.



Page | 8 Revised November 2023



Creating a Hiring Proposal & Onboarding Events Staff FTE

16)Those who initiate the hiring proposal must list the Funding string to be charged for the background screening services. Funding information will be required. Click Save & Continue to proceed.



17) <u>Prospective Non- U.S. Citizen</u>: The Prospective Non-U.S. Citizen Screen is to be utilized and completed if an international applicant has been recommended for hire. If hiring an international, you must work in conjunction with the HR Office of International Services (HR OIS). If not an international hire, skip this tab completely. Click Save & Continue to proceed.



18)In the Hiring Certification Screen, click Yes or No from the dropdown to certify the candidate meets the minimum qualifications for the position. Click Save & Continue to proceed.

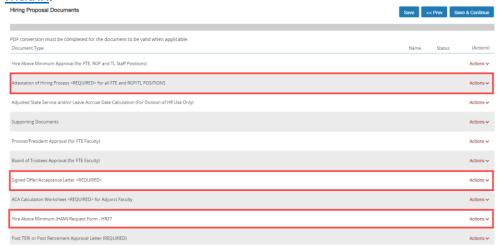


Page | 9 Revised November 2023

PeopleAdmin Quick Reference Guide

Creating a Hiring Proposal & Onboarding Events Staff FTE

19) <u>Hiring Proposal Documents</u>: In the Hiring Proposal Documents Screen, you can view various documents that can be attached for the staff full-time equivalent (FTE) position type. Reference the <u>Hiring Proposal Documents by Position Type</u> matrix.



Note: The Attestation of Hiring Process and Signed Offer/Acceptance Letter are required for all staff FTE positions. The New Hire Justification form is required for all staff FTE positions on the Columbia campus.

- A Hire Above Minimum (HAM) HR-27 request form is required for all
 positions with a starting salary above the advertised rate. If the HAM preapproval is part of your workflow, you may enter in the requested salary
 amount in this area and edit it as necessary once HR Service Team has
 approved the salary. Click Save & Continue to proceed.
- The Offer/Acceptance Letter can be found in the Reports Tab of the Hiring Proposal Summary. Choose the correct Offer/Acceptance Letter. Refer to the Offer Letter Template Descriptions resource to ensure you are utilizing the correct template.

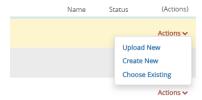


Page | 10 Revised November 2023

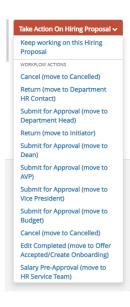
PeopleAdmin Quick Reference Guide

Creating a Hiring Proposal & Onboarding Events Staff FTE

- Click on the desired template to have it generate in your internet browser window. Copy and paste the contents of the template into a word document and edit all portions of the template with [brackets]. Be sure to print the offer on departmental letterhead or utilize electronic letterhead.
- Documents can be attached by choosing the correlating Actions link and choosing Upload New. Documents can be removed by choosing Unassign.
- 20) <u>Hiring Proposal Summary</u>: To attach a document to the Hiring Proposal, click the Actions drop-down menu and select the applicable choice. Click Save & Continue to proceed.



- 21)At the top right, click the Take Action on Hiring Proposal button and select Salary Pre-Approval (move it to HR Service Team), if applicable.
 - If your internal business process does not require a Salary Pre-Approval, you will Take Action on Hiring Proposal and select Submit for Approval (move to Department Head, Dean, AVP, or Vice President), based on your internal approval process for staff hires. It may be helpful to enter information, such as requested review or next steps, in the Comments box before moving it to the approver. The comments will appear in the History tab as well as the email notification.

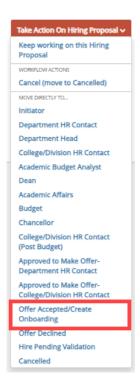


Page | 11 Revised November 2023

PeopleAdmin Quick Reference Guide

Creating a Hiring Proposal & Onboarding Events Staff FTE

- 22)Move the Hiring Proposal through your internal workflow. Remember Hiring Proposals must have at least two levels of approvers and must not be the same person.
- 23) Route the Hiring Proposal to HR Service Team for approval of the base salary.
 - Do not communicate the salary offer to the candidate until HR Service
 Team has approved it, as the amount may change.
- 24)Once approved, HR Service Team will route the Hiring Proposal to Approved to Make Offer, and the user group that created the Hiring Proposal (either College/Division HR Contact, Department HR Contact, or Initiator).
- 25)When the offer has been made and accepted, upload the Signed Offer and Acceptance Letter to the Hiring Proposal Documents, then move the Hiring Proposal through the workflow to Offer Accepted/Create Onboarding*. This will transition the Hiring Proposal to HR Operations.
 - *If the offer is not accepted, you will select Offer Declined. If the Hiring Proposal is canceled, select Cancel.



Page | 12 Revised November 2023

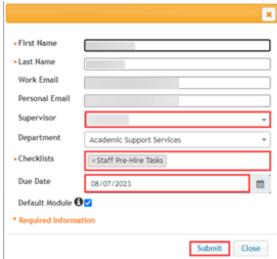
PeopleAdmin Quick Reference Guide

Creating a Hiring Proposal & Onboarding Events Staff FTE

26)Create the Onboarding Event for New Hires and Rehires (Greater than or Equal to 1Year). For rehires (Less than 1 Year) and other actions, such as promotion no onboarding is required. HR OIS will assign onboarding checklists to all non-U.S. citizen hires, regardless of sponsorship need or visa status.



- The First Name, Last Name, and Personal Email will populate from the hiring proposal.
- Personal email address is a unique identifier between Applicant Tracking and Onboarding. It is important that you do not edit this data element.
- Select the employee's supervisor from the dropdown.
- In the Checklists field, click Select the Staff Pre-Hire Tasks Option from the
 drop down of checklists. This task list contains critical information to hire the
 employee into the HR and Payroll system and all employees' tasks must be
 completed before the employee can be hired prior to their arrival at USC.
 Remember HR OIS must assign tasks if the individual is a non-U.S. citizen,
 regardless of status/sponsorship need.
- Enter Due Date: Generally, we recommend the due date be the same as the employee's hire date.



Page | 13 Revised November 2023

PeopleAdmin Quick Reference Guide

Creating a Hiring Proposal & Onboarding Events Staff FTE

27) For new hires and rehires greater than 1 year a new I-9 is required. Log into I-9 Advantage, select Section 1 email and send a request to the new hire to complete Section 1 of their I-9. If you have an opportunity to complete Section 2 of the I-9 prior to the employee's effective date of hire, we encourage you to do so; otherwise, please ensure Section 2 is completed within 3 days of the hire date. *If hiring a non-U.S. citizen, HR OIS prefers to initiate the I-9 in the vast majority of cases due to the variability of arrival and work permit validity dates.





Remember, the candidate <u>must complete</u> the Critical New Hire Onboarding Tasks to facilitate entry in the HR/Payroll System. Refer to <u>Managing Onboarding Checklists & Viewing Employee Files.</u>

- 28) HR Operations will review the Hiring Proposal.
 - If approved, you will receive an email notification that the Hiring Proposal is at the status of Hire Approved.
 - If returned for edits, you will receive an email notification with specific comments to take action on the Hiring Proposal. In addition to the email notification, the History tab will show Performed Edit Requested with the comments.
 - Make the edits and select Edit Completed to return it to Offer Accepted/Create Onboarding. <u>Do not create onboarding again, as the</u> employee will receive duplicate checklists.



29)The candidate is seated automatically in the respective position description once the Hiring Proposal is approved.

PeopleAdmin approval is step one of the process. The hire must be validated in HCM before the employee will appear with an active or future dated hire in the system.

Page | 14 Revised November 2023